
#### **Product data sheet**

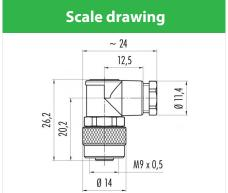
# Subminiature connectors

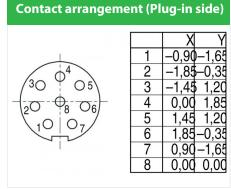


Product description M9 IP67 female angled connector, Contacts: 8, 3.5 - 5.0 mm, shielding is not possible, solder, IP67

Area M9 IP67 series 712 Order number 99 0426 70 08







You can find the component part drawing on the next page.

# Technical data

### **General values**

Connector design
Connector locking system
Termination
Wire gauge (mm)
Wire gauge (AWG)
Cable outlet
Upper limit temperature
Lower limit temperature
Customs tariff number
Packaging Unit

female angled connector screw solder max. 0.14 mm² max. 26 3.5 - 5.0 mm 85 °C - 40 °C 85369010 100

### **Electrical values**

Rated current (40 °C) 1 A
Rated voltage 125 V
Rated impulse voltage 1500 V
Pollution degree 1
Overvoltage category II
Insulating material group IIII
Insulation resistance  $\geq 10^{10} \, \Omega$ EMC compliance shielding is not possible
Degree of protection IP67

#### **Material**

Mechanical operation

Contact material Contact plating Contact body material Housing material Locking material REACH SVHC CuSn (bronze) Au (gold) PA (UL94 V-0) PA/CuZn (Nickel-plated brass) CuZn (Brass nicke,I plated) CAS 7439-92-1 (Lead)

> 500 Mating cycles

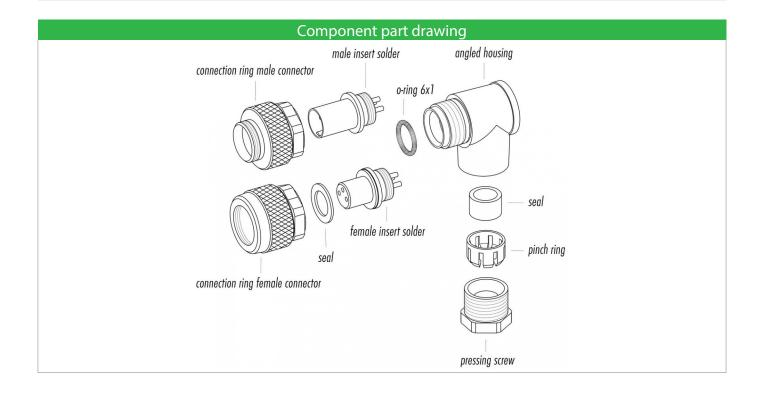
# **Product data sheet**

# Subminiature connectors



Product description M9 IP67 female angled connector, Contacts: 8, 3.5 - 5.0 mm, shielding is not possible, solder, IP67

Area **M9 IP67 series 712**Order number **99 0426 70 08** 



#### Product data sheet

# Subminiature connectors



Product description M9 IP67 female angled connector, Contacts: 8, 3.5 - 5.0 mm, shielding is not possible, solder, IP67

Area M9 IP67 series 712 Order number 99 0426 70 08

## Security notices

The connector must not be connected or separated under load. Non-observance and incorrect use can result in personal injury.

The connectors are designed for use in plant, control system and electrical equipment. The end user is responsible for checking whether the connectors are suitable for use in other applications.

Connectors used in electrical circuits containing hazardous life parts must only be assembled and used by or under the supervision of persons with the requisite electrotechnical training, taking the applicable regulations and standards into account.

Connectors with degree of protection IP 67 and IP 68 are not suitable for use under water. When used outdoors, the connectors must be separately protected against corrosion. For further information about IP degrees of protection refer to 'Technical support' in the Download Centre.

To lock the cable connector to the equipment connector, the threaded ring is tightened until it is 'finger-tight' (approx. 50 cNm).